BEARS | SinBerBEST

Protocol Optimization on Bioaerosols Analysis in Tropical Buildings

Victor W. Chang | Irvan Luhung William Nazaroff



NATIONAL RESEARCH FOUNDATION

Current Issues and Objectives

The main problem currently faced in bioaerosols studies is the lack of reliable protocols for both qualitative and quantitative examinations. The bioaerosols concentrations are typically very low, while most of the current analysis methods are designed for liquid based sampling which have considerably higher concentration compared to air samples.

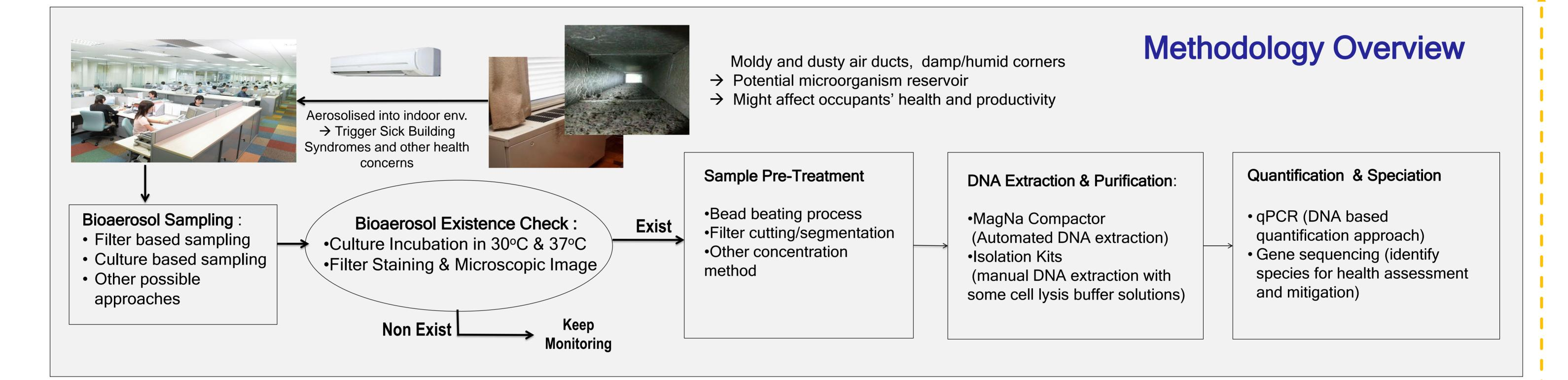
The current work aims to compare, analyze and further optimize various bioaerosols analysis

Introduction

<u>**Bioaerosols</u>** refer to the airborne particles that contain living organisms or were released from living organisms (e.g. fungi, bacteria or viruses...etc). They are of concern due to their potential impacts on human health and productivity.</u>

<u>Bioeaerosols</u> are typically abundant in tropical urban environment because of the warm and humid climates. The major sources of indoor bioaerosols include human occupants, indoor dust, organic waste, and the ventilation system. As more than 95% of local office buildings are airconditioned, the ventilation system might served as an important reservoir for biological aerosol in the indoor environment. methods in order to develop a solid and reliable protocol for further evaluation of healthy indoor environment.

This tool is essential for creating the fundamental knowledge in the relationship between building operation, indoor environmental quality, indoor microbial community, human activities, human health and productivity. It helps to identify the source populations and provide information on the processes that suspend and disseminate microbes and microbial products in indoor environment.





Bioaerosols Sampling

- ← Cultured Based Approach (Figure 1)
- LB agar plates is used in the bio-impactor with fixed air flowrate for sampling.
- 3-10 minutes sampling time depending on the amount of bioaerosols.
- Incubated in 30°C and 37°C for culture growing and quantification

Fig. 1 bioimpactor


Filter Based approach (Figure 2) \rightarrow

- Filter is used to collect bioaerosols when air flow through the filter
- Filter sampling can go up to 24 48 hours in duration.
- Stained for microscopic imaging or processed for qPCR quantification.



Fig.2 Sampled filters

DNA Extraction and Bioaerosols Quantification





Bioaerosols Existence Check

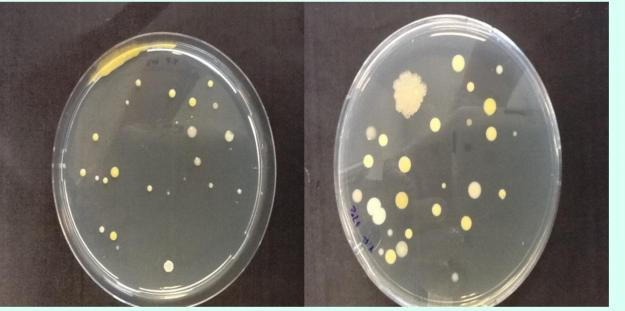
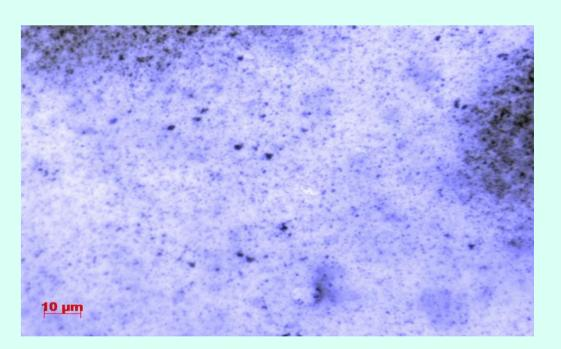


Fig.3 Stained cultures 30°C (left) and 37°C (right)

- Sampled filter is treated with DAPI which stains the A-T rich region of DNA
- Epifluorescent microscope image shows the substantial amount of biological matters are attached on the filter. The biotic materials appears in blue, while the black parts are abiotic materials.



• The Cultures Incubated in both 30°C

Different morfologies in both

cultures indicate different species of

indoor bioaerosols.

microbial.

and 37°C confirmed the existence of

Fig. 4 Microscopic image of sampled filter

Current Findings

- Bioaerosols do exist in a substantial amount in local environment.
- Indoor environment has more bioaerosols than outdoor ambient environment. Some possible reasons include human activity, building envelop, air conditioning and mechanical ventilation (ACMC) system, and building materials.
- Bioaerosols quantification is done by using quantitative polymerase chain reaction (qPCR) which amplifies the targeted DNA stains by temperature cycles.
- The preliminary results showed the inhibiting effects from the environmental samples, indication the needs for optimizing sample pre-treatment process as well as DNA purification & extraction methods.
- qPCR based analysis relies on a decent DNA isolation process. Some current automated purification method did not produce satisfactory results in bioaerosols studies. Further investigation is needed to optimize the detection protocol for local environment.

Future Plans

Further optimizing various parameters in the detection protocols including filter materials, extraction methods, DNA isolation and purification approaches, and PCR amplification processes, etc.
Develop capability for bioaerosol speciation

Berkeley Education Alliance for Research in Singapore Limited | Singapore-Berkeley Building Efficiency and Sustainability in the Tropics